

# 22-23 Climate Survey for Parents/Guardians

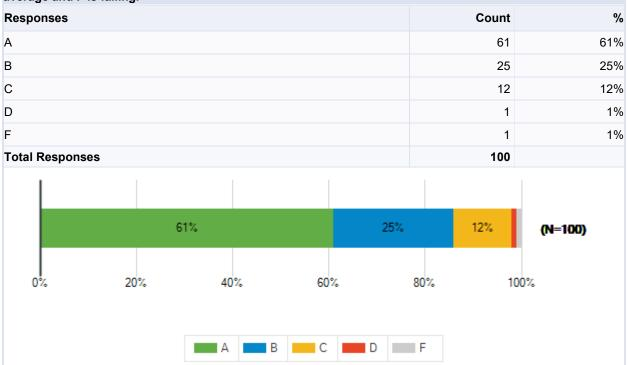
Survey Results

### **Phelan Elementary**

Lamar Consolidated ISD February 1 - 22, 2023



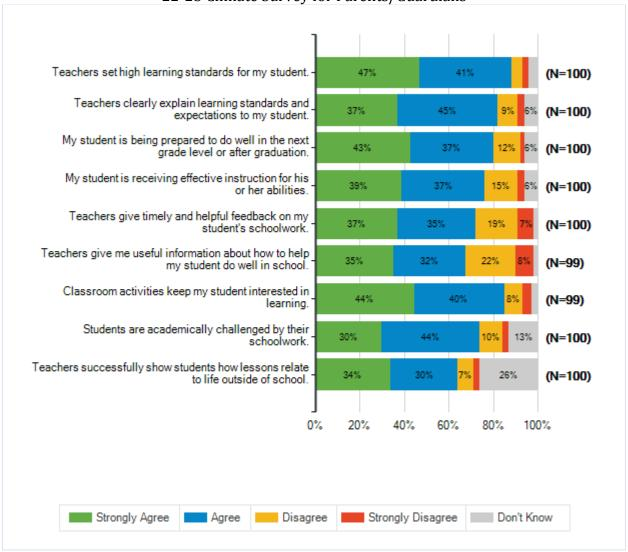
Students receive grades of A, B, C, D or F to report the quality of their work. What grade would you give the overall quality of the education at your student's school? On this scale, A represents outstanding, C is average and F is failing.



#### How strongly do you agree or disagree with each of the following statements?

Below are statements about the quality of education your student receives at this school. As you respond, please think about your experiences this school year.

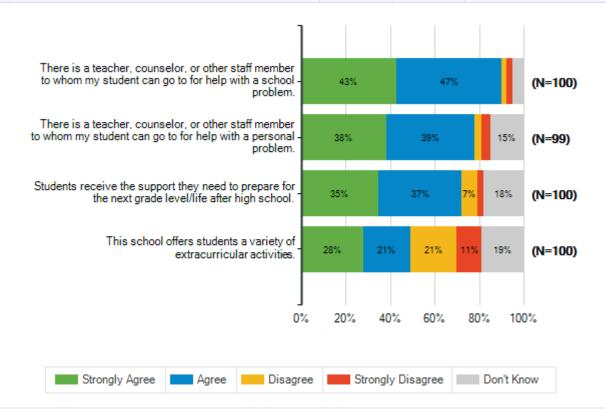
		Strongly Agree	Agree	Disagree	Strongly Disagree	Don't Know	Total Responses
	Teachers set high learning	47	41	5	3	4	
(a)	standards for my student.	47%	41%	5%	3%	4%	100
	Teachers clearly explain	37	45	9	3	6	
(b)	learning standards and expectations to my student.	37%	45%	9%	3%	6%	100
	My student is being prepared	43	37	12	2	6	
(c)	to do well in the next grade level or after graduation.	43%	37%	12%	2%	6%	100
	My student is receiving	39	37	15	3	6	
(d)	effective instruction for his or her abilities.	39%	37%	15%	3%	6%	100
	Teachers give timely and	37 35 19 7	7	2			
(e)	helpful feedback on my student's schoolwork.	37%	35%	19%	7%	2%	100
	Teachers give me useful	35	32	22	8	2	
(f)	information about how to help my student do well in school.	35%	32%	22%	8%	2%	99
	01	44	40	8	4	3	
(g)	Classroom activities keep my student interested in learning.	44%	40%	8%	4%	3%	99
	Students are academically	30	44	10	3	13	
(h)	challenged by their schoolwork.	30%	44%	10%	3%	13%	100
	Teachers successfully show	34	30	7	3	26	
(i)	students how lessons relate to life outside of school.	34%	30%	7%	3%	26%	100



#### How strongly do you agree or disagree with each of the following statements?

Below are statements about the support students receive at school. As you respond, please think about your experiences this school year.

		Strongly Agree	Agree	Disagree	Strongly Disagree	Don't Know	Total Responses
	There is a teacher, counselor, or other staff member to	43	47	2	3	5	
(a)	<ul><li>(a) whom my student can go to for help with a school problem.</li></ul>	43%	47%	2%	3%	5%	100
	There is a teacher, counselor, or other staff member to	38	39	3	4	15	
(b)	whom my student can go to for help with a personal problem.	38%	39%	3%	4%	15%	99
	Students receive the support they need to prepare for the	35	37	7	3	18	
(c)	next grade level/life after high school.	35%	37%	7%	3%	18%	100
	This school offers students a variety of extracurricular activities.	28	21	21	11	19	
(d)		28%	21%	21%	11%	19%	100

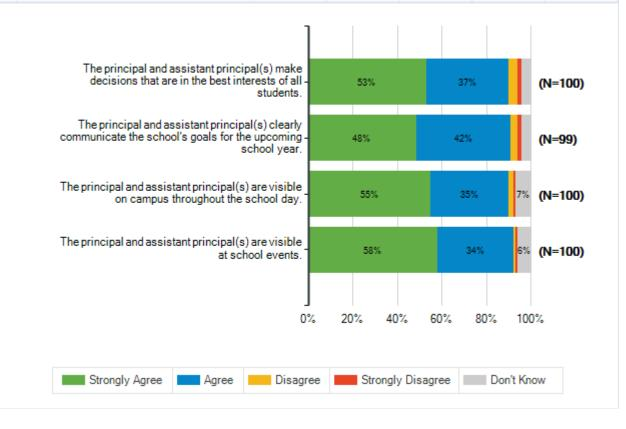


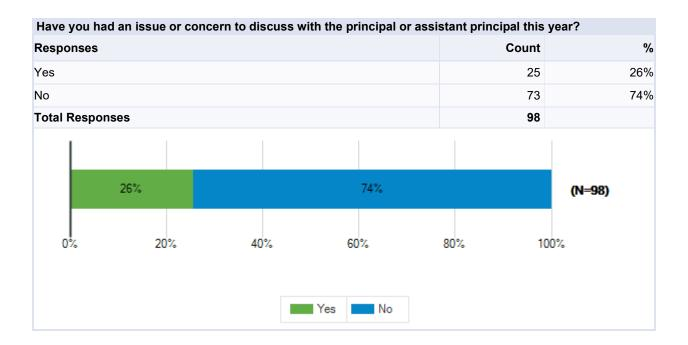
#### How strongly do you agree or disagree with each of the following statements? Below are statements about the support students receive at school. As you respond, please think about your experiences this school year. **Strongly** Strongly Total Agree Disagree **Don't Know** Disagree Responses **Agree** 33 39 5 5 18 My student receives support (a) that addresses his or her 100 33% 39% 18% 5% 5% individual needs. 47 2 43 4 4 (b) My student's teacher(s) is/are available when needed. 100 47% 2% 4% 4% 43% My student is able to 37 45 9 3 6 (c) complete all of his/her assignments in a timely 100 37% 6% 45% 9% 3% manner. My student receives support that addresses his or her 33% 39% 18% (N=100)individual needs. My student's teacher(s) is/are available when needed. 47% 43% (N=100)My student is able to complete all of his/her 37% 45% (N=100)assignments in a timely manner. 0% 20% 40% 60% 80% 100% Strongly Disagree Strongly Agree Agree Disagree Don't Know

#### How strongly do you agree or disagree with each of the following statements?

Below are statements related to the principal and assistant principals. As you respond, please think about your experiences this school year.

		Strongly Agree	Agree	Disagree	Strongly Disagree	Don't Know	Total Responses
	The principal and assistant principal(s) make decisions	53	37	4	2	4	
(a)	that are in the best interests of all students.	53%	37%	4%	2%	4%	100
	The principal and assistant principal(s) clearly	48	42	3	2	4	
(b)	communicate the school's goals for the upcoming school year.	48%	42%	3%	2%	4%	99
	The principal and assistant principal(s) are visible on	55	35	2	1	7	
(c)	campus throughout the school day.	55%	35%	2%	1%	7%	100
	The principal and assistant	58	34	1	1	6	
(d)	principal(s) are visible at school events.	58%	34%	1%	1%	6%	100



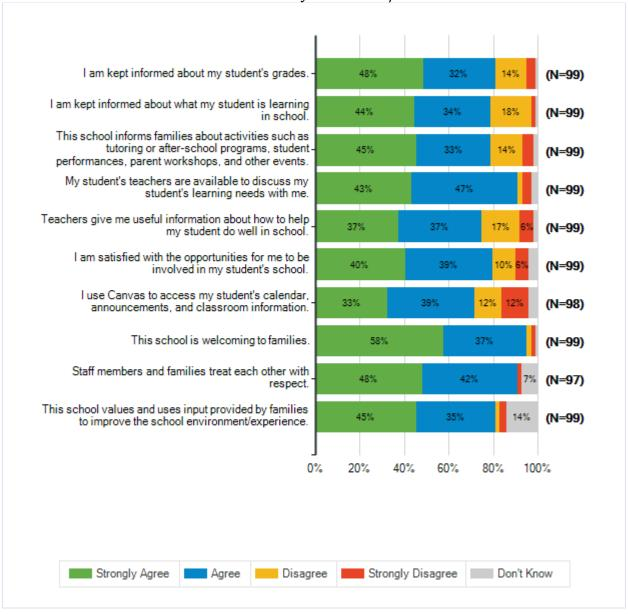


	,	r concern to	discuss wit	h a school ac	dministrator		
		Strongly Agree	Agree	Disagree	Strongly Disagree	Don't Know	Total Responses
	ha an aha waa ayailahla ta	15	3	5	2	0	
a)	he or she was available to talk to you.	60%	12%	20%	8%	0%	25
	he or she was courteous	15	3	5	2	0	
٥)	and listened to your concerns.	60%	12%	20%	8%	0%	25
	he or she responded to	15	7	3	0	0	
c)	your concerns in a professional manner.	60%	28%	12%	0%	0%	25
	he or the resolved very	15	4	3	2	1	
d)	he or she resolved your concerns.	60%	16%	12%	8%	4%	25
	he or she wa		- A-III- A			2001	
		2.11					
	No of one w	as avallable to	o talk to you	60%	12%	20% 8% (	N=25)
	he or she was court			60%	12%		N=25) N=25)
	he or she was court	teous and list	ened to your _ concerns.				
		teous and list	ened to your _ concerns.		12%	20% 8% (	
	he or she was court he or she respon	teous and list	ened to your concerns. oncerns in a onal manner.	60%	12%	20% <b>8%</b> (	N=25)
	he or she was court he or she respon	ded to your corprofession	ened to your concerns. oncerns in a onal manner.	60%	12%	20% <b>8%</b> (	N=25) N=25)
	he or she was court he or she respon	ded to your corprofession	ened to your concerns. oncerns in a onal manner.	60% 60%	12%	20% <b>8%</b> (	N=25) N=25) N=25)
	he or she was court he or she respon	ded to your corprofession	ened to your concerns.	60% 60%	12%	20% 8% ( 28% 12% ( 4 12% 8% (	N=25) N=25) N=25)

#### How strongly do you agree or disagree with each of the following statements?

Below are statements about the relationship between you and your student's school. As you respond, please think about your experiences this school year.

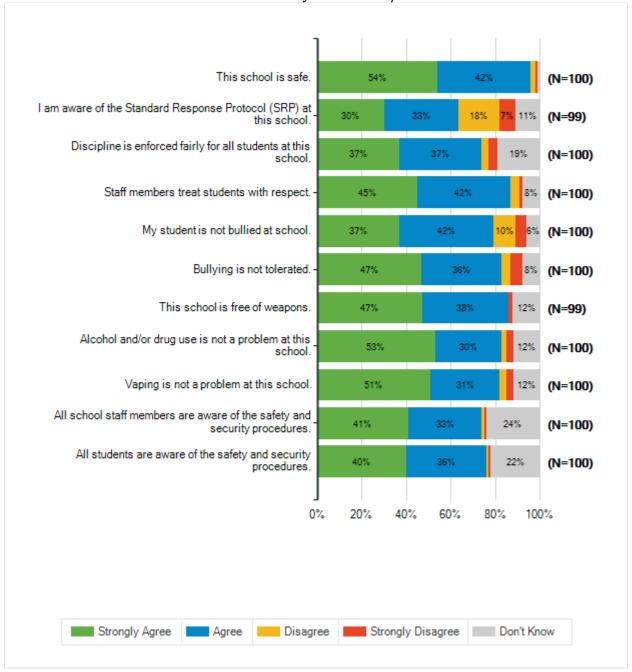
		Strongly Agree	Agree	Disagree	Strongly Disagree	Don't Know	Total Responses
	I am kept informed about my	48	32	14	4	1	
(a)	student's grades.	48%	32%	14%	4%	1%	99
	I am kept informed about	44	34	18	2	1	
(b)	vhat my student is learning in school.	44%	34%	18%	2%	1%	99
	This school informs families about activities such as tutoring or after-school	45	33	14	5	2	
(c)	programs, student performances, parent workshops, and other events.	45%	33%	14%	5%	2%	99
	My student's teachers are	43	47	2	4	3	
(d)	available to discuss my student's learning needs with me.	43%	47%	2%	4%	3%	99
	Teachers give me useful	37	37	17	6	2	
(e)	information about how to help my student do well in school.	37%	37%	17%	6%	2%	99
	I am satisfied with the	40	39	10	6	4	
(f)	opportunities for me to be involved in my student's school.	40%	39%	10%	6%	4%	99
	I use Canvas to access my student's calendar,	32	38	12	12	4	
(g)	announcements, and classroom information.	33%	39%	12%	12%	4%	98
	This ashael is welcoming to	57	37	2	2	1	
(h)	This school is welcoming to families.	58%	37%	2%	2%	1%	99
	01.55	47	41	0	2	7	
(i)	Staff members and families treat each other with respect.	48%	42%	0%	2%	7%	97
	This school values and uses	45	35	2	3	14	
(j)	input provided by families to improve the school environment/experience.	45%	35%	2%	3%	14%	99



#### How strongly do you agree or disagree with each of the following statements?

Below are statements related to safety and behavior. As you respond, please think about your experiences this school year.

this	s school year.						
		Strongly Agree	Agree	Disagree	Strongly Disagree	Don't Know	Total Responses
		54	42	2	1	1	
(a)	This school is safe.	54%	42%	2%	1%	1%	100
	I am aware of the Standard	30	33	18	7	11	
(b)	Response Protocol (SRP) at this school.	30%	33%	18%	7%	11%	99
		37	37	3	4	19	
(c)	Discipline is enforced fairly for all students at this school.	37%	37%	3%	4%	19%	100
	Staff mambara tract atudanta	45	42	4	1	8	
(d)	Staff members treat students with respect.	45%	42%	4%	1%	8%	100
	My student is not bullied at	37	42	10	5	6	
(e)	school.	37%	42%	10%	5%	6%	100
		47	36	4	5	8	
(f)	Bullying is not tolerated.	47%	36%	4%	5%	8%	100
	This school is free of	47	38	0	2	12	
(g)	weapons.	47%	38%	0%	2%	12%	99
	Alcohol and/or drug use is not	53	30	2	3	12	
(h)	a problem at this school.	53%	30%	2%	3%	12%	100
<i>(</i> :)	Vaping is not a problem at	51	31	3	3	12	100
(i)	this school.	51%	31%	3%	3%	12%	100
(2)	All school staff members are	41	33	1	1	24	100
(J)	aware of the safety and security procedures.	41%	33%	1%	1%	24%	100
(1.)	All students are aware of the	40	36	1	1	22	100
(K)	safety and security procedures.	40%	36%	1%	1%	22%	100

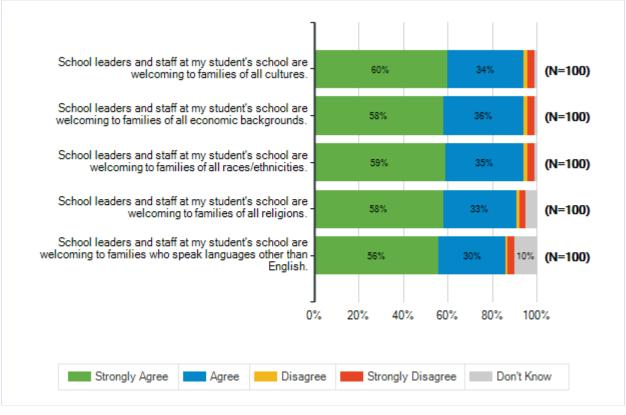


#### How strongly do you agree or disagree with each of the following statements? Below are statements related to how the school is managed. As you respond, please think about your experiences this school year. **Strongly** Strongly Total Agree Disagree **Don't Know** Disagree Responses **Agree** 66 0 2 31 1 100 (a) My student's school is clean. 66% 31% 0% 1% 2% 2 3 46 45 4 (b) My student has the resources needed for classes. 100 46% 45% 4% 2% 3% My student's school is well-66 29 1 3 1 maintained, with working air (c) conditioning and heat, 100 1% 3% 66% 29% 1% adequate lighting, and wellkept grounds. My student's school is clean. 66% (N=100)My student has the resources needed for classes. 46% 45% (N=100)My student's school is well-maintained, with working air conditioning and heat, adequate lighting, and-66% 29% (N=100)well-kept grounds. 0% 20% 40% 60% 80% 100% Strongly Disagree Strongly Agree Agree Disagree Don't Know

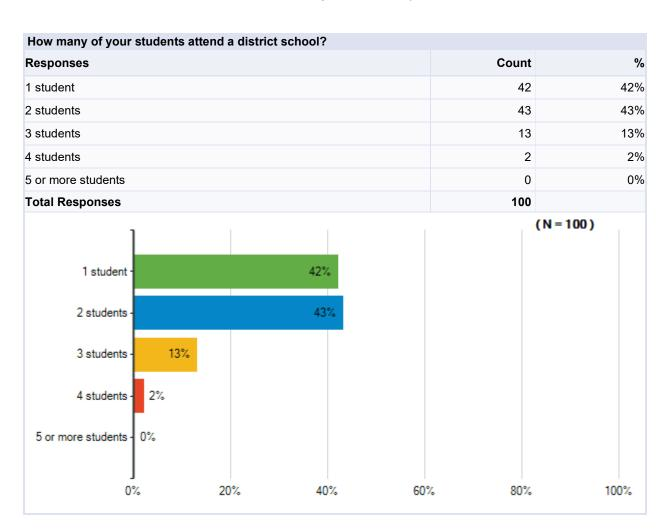
Culture and ClimateThinking about Phelan Elementary , how strongly do you agree or disagree with each of the following statements?

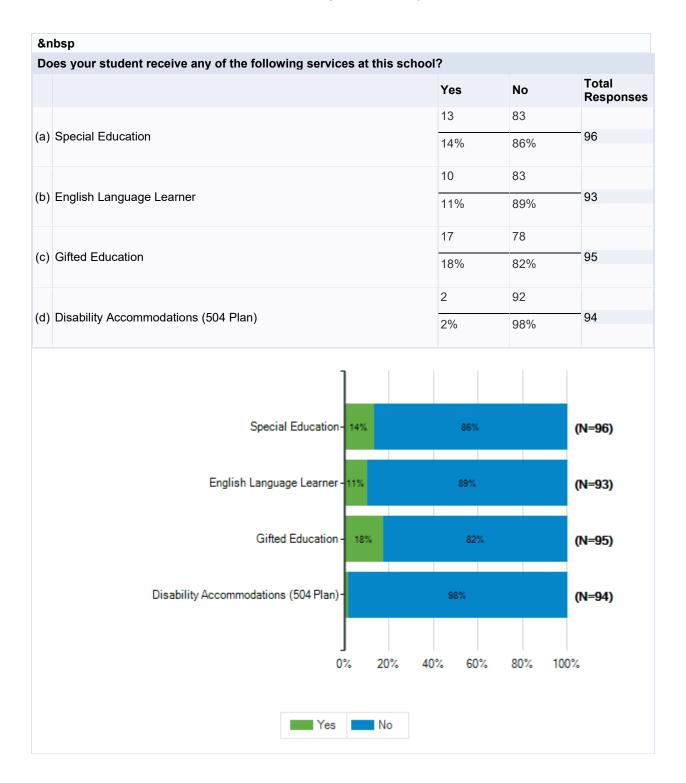
Culture and ClimateThinking about Phelan Elementary , how strongly do you agree or disagree with each of the following statements?

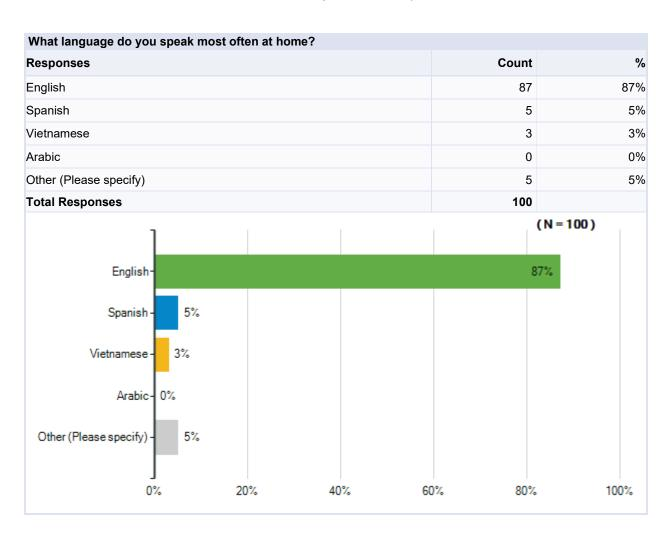
	<b>3</b> 2 2 2 2 2 2 2 2 2 2 2 2 2 2 2 2 2 2 2	Strongly Agree	Agree	Disagree	Strongly Disagree	Don't Know	Total Responses
	School leaders and staff at my student's school are	60	34	2	3	1	
(a)	welcoming to families of all cultures.	60%	34%	2%	3%	1%	100
	School leaders and staff at my student's school are	58	36	2	3	1	
(b)	welcoming to families of all economic backgrounds.	58%	36%	2%	3%	1%	100
	School leaders and staff at my student's school are	59	35	2	3	1	
(c)	welcoming to families of all races/ethnicities.	59%	35%	2%	3%	1%	100
	School leaders and staff at my student's school are	58	33	1	3	5	
(d)	welcoming to families of all religions.	58%	33%	1%	3%	5%	100
	School leaders and staff at my student's school are	56	30	1	3	10	
(e)	e) welcoming to families who speak languages other than English.	56%	30%	1%	3%	10%	100



Responses				Count	%
Pre-Kindergarten				9	9%
Kindergarten				15	15%
Grade 1				16	16%
Grade 2				20	20%
Grade 3				17	17%
Grade 4				14	14%
Grade 5				9	9%
Grade 6				0	0%
Grade 7				0	0%
Grade 8				0	0%
Grade 9				0	0%
Grade 10				0	0%
Grade 11				0	0%
Grade 12				0	0%
Total Responses				100	
Pre-Kindergarten - 9% Kindergarten - 15% Grade 1 - 16% Grade 2 - 20% Grade 3 - 17% Grade 4 - 14% Grade 5 - 9% Grade 6 - 0% Grade 7 - 0% Grade 9 - 0% Grade 10 - 0% Grade 11 - 0%				(N=	= 100)
Grade 12 - 0%	0%	40%	60%	80%	100%







What are the best ways for the school	ol to communicat	e with you abοι	ıt your student's	s education?	
Responses			Co	ount	%
Mail				13	13%
Email				94	94%
Telephone				65	65%
Website				13	13%
Notices brought home by student				37	37%
In-person meetings				37	37%
Other (Please specify)				3	3%
Total Unique Responses				100	
Total Responses				262	
Mail - Email -	13%			94%	4
Telephone -			65%		
Website -	13%				
Notices brought home by student-		37%			
In-person meetings		37%			
Other (Please specify) -	%				
0%	20%	40%	60%	80%	100%

**Note:** Multiple answers per participant possible. Percentages added may exceed 100 since a participant may select more than one answer for this question.

How did you learn about this survey?					
Responses			Count		%
Email			76		76%
District All-Call system (Skylert)			3		3%
District website			3		3%
Facebook			2		2%
Twitter			0		0%
Notice brought home by student			8		8%
From another parent			1		1%
From a District employee			4		4%
Local news media (TV, radio, newspaper, website)			0		0%
Other (Please specify)			3		3%
Total Responses			100		
1				(N = 100)	
Email -			76%		
District All-Call system (Skylert) - 3%				•	
District website- 3%					
Facebook- 2%					
Twitter- 0%					
Notice brought home by student-8%					
From another parent - 1%					
From a District employee-4%					
Local news media (TV, radio, newspaper, website) - 0%					
Other (Please specify) - 3%					
J 0%	20%	40%	CO°/	00%	100%
0%	20%	40%	60%	80%	100%